

Feedback Results
Your CompanyName Here
2024

Sample Employee

Introduction

What you will find in this report

This report contains the results of the feedback collected for you. These results are presented to help you identify your strengths, areas for development, and areas where your ratings may diverge with individuals providing you feedback.

We hope that you remember from your own experience how difficult it can be to provide others with this type of feedback, be open to considering their opinions, and be willing to use their feedback in your development.

Goals of the 360 Degree Feedback

Multi-Source Feedback presents a more complete picture of an individual's behavior and performance by drawing information from different perspectives within the work environment. It gives recipients a resource to guide their development, and reviewers' additional input.

Feedback from multiple sources helps you in several ways, including increasing awareness of your strengths, how you are perceived by others in different roles, and providing input for your professional development.

Receiving Feedback

Receiving feedback is a tremendous opportunity to discover how you are perceived by others which may be similar or dissimilar to how you perceive yourself. It is important to reflect on your feedback as a tool to help you set specific goals for professional development. This can be done when you see the feedback as it is, a perspective on where you may improve your performance and working relationships. It is important to realize that seeking and receiving constructive feedback is the only way we can see our "blind spots." This feedback may help us to understand the negative impact our actions may unintentionally have on others.

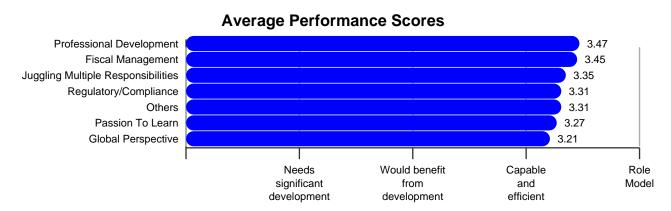
What to Do with Your Feedback

Use your feedback to help you develop awareness and set goals for developing your effectiveness. This can be done if you see the feedback as multiple perspectives on where you are already strong or can improve in the defined areas of effectiveness.

Summary

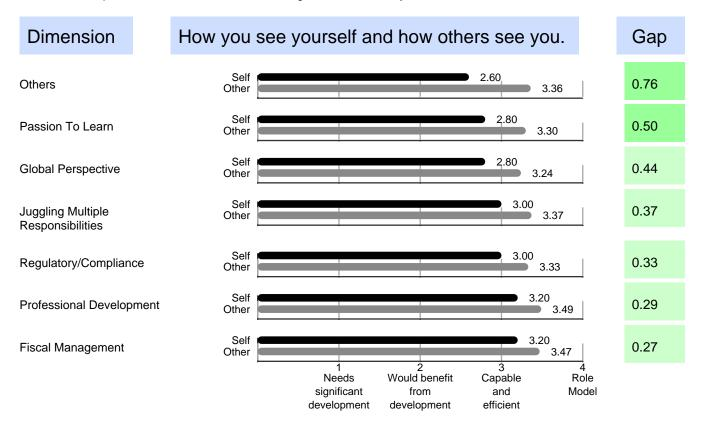
The questionnaire items used in this feedback process asked respondents to rate specific behaviors and competencies identified by [Your Company Name] current leaders. These behaviors and competencies fall into 7 major dimensions of leadership.

The summary scores for each dimension shown below were calculated by averaging all respondents' scores for all of the questions within that dimension. These dimension summary scores are sorted from high to low, with the highest shown at the top. The dimensions toward the bottom may need the most development.



Gap Analysis

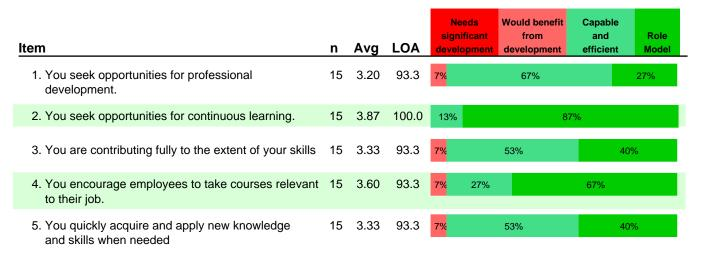
The following table graphically displays the "Gap," or difference between your average rating on each competency (labeled "Self") and the average score of all other respondents (labeled "Others") who provided you with feedback. This can help you identify blind spots, or areas where you were rated more favorably by other respondents than by yourself. The Gaps for these competencies are colored in shades of green. Conversely, the graph can also help you identify your opportunities for improvement, or areas where you rated yourself higher than others did. The Gaps for these dimensions are colored in shades of red. The darker the shade of green or red, the larger the Gap. Finally, if a dimension's Gap is not shaded with a specific color, it indicates an area of agreement between yourself and others.



Professional Development

Level of Skill

The table below shows the responses in a graphic form where the percentage of each kind of response is shown using a color from red (Needs significant development) to green (Role Model).



Time Comparisons by Item

Previous administrations of the survey included similar items. For comparison purposes, the table below allows you to see how your scores this year compared to your scores from the previous survey administration. The direction of change is indicated by a colored triangle.

Item	2022	2023	Change
You seek opportunities for professional development.	3.29	3.20	-0.09 ▼
2. You seek opportunities for continuous learning.	3.65	3.87	+0.22 ▲
3. You are contributing fully to the extent of your skills	3.18	3.33	+0.16 ▲
4. You encourage employees to take courses relevant to their job.	3.41	3.60	+0.19 ▲
5. You quickly acquire and apply new knowledge and skills when needed	3.24	3.33	+0.10 ▲

Comments:

• [EmployeeName] At all times involved not only the employee but different perspectives in his/her work, so important in our role, to understand the customer's perspectives.

Level of Skill Juggling Multiple Responsibilities

The table below shows the responses in a graphic form where the percentage of each kind of response is shown using a color from red (Needs significant development) to green (Role Model).

Item	n	Avg	LOA	Needs significant development	Would benefit from development	Capable and efficient	Role Model
You spend the most time and effort on critical tasks first.	15	3.20	93.3	<mark>7%</mark>	60%		33%
You switch attention to more urgent tasks when necessary.	15	3.20	86.7	13%	53%		33%
8. You recognize and respond to product placement and signing needs while staying alert to customers' needs, store activities and training associates.	15	3.40	93.3	7%	47%	47%	
You can multitask while performing all of your other responsibilities and activities.	15	3.47	93.3	<mark>7%</mark> 40)%	53%	
10. You begin tasks as soon as possible.	15	3.47	93.3	7% 40	9%	53%	

Time Comparisons by Item

Previous administrations of the survey included similar items. For comparison purposes, the table below allows you to see how your scores this year compared to your scores from the previous survey administration. The direction of change is indicated by a colored triangle.

ltem	2022	2023	Change
6. You spend the most time and effort on critical tasks first.	3.24	3.20	-0.04
7. You switch attention to more urgent tasks when necessary.	3.41	3.20	-0.21 ▼
8. You recognize and respond to product placement and signing needs while staying alert to customers' needs, store activities and training associates.	3.24	3.40	+0.16 ▲
9. You can multitask while performing all of your other responsibilities and activities.	3.18	3.47	+0.29 ▲
10. You begin tasks as soon as possible.	3.35	3.47	+0.11 ▲

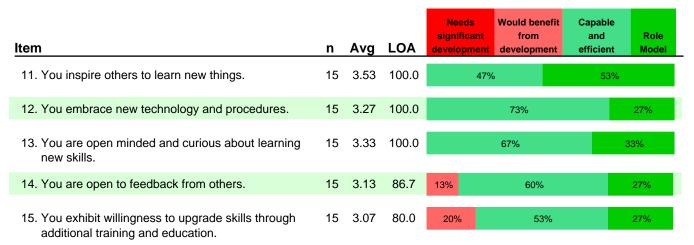
Comments:

• [EmployeeName] can help us all by setting that expectation as we work as teams and in 1 on 1's.

Passion To Learn

Level of Skill

The table below shows the responses in a graphic form where the percentage of each kind of response is shown using a color from red (Needs significant development) to green (Role Model).



Time Comparisons by Item

Previous administrations of the survey included similar items. For comparison purposes, the table below allows you to see how your scores this year compared to your scores from the previous survey administration. The direction of change is indicated by a colored triangle.

ltem	2022	2023	Change
11. You inspire others to learn new things.	3.47	3.53	+0.06
12. You embrace new technology and procedures.	3.47	3.27	-0.20 ▼
13. You are open minded and curious about learning new skills.	3.35	3.33	-0.02 🔻
14. You are open to feedback from others.	3.18	3.13	-0.04 🔻
15. You exhibit willingness to upgrade skills through additional training and education.	3.00	3.07	+0.07

Comments:

- _____ knowledge of what's needed to take us to the next level (designation) is to be commended.
- [EmployeeName] collaborates well with other departments and managers.

Regulatory/Compliance

Level of Skill

The table below shows the responses in a graphic form where the percentage of each kind of response is shown using a color from red (Needs significant development) to green (Role Model).

ltem	n	Avg	LOA	Needs significant development	Would benefit from development	Capable and efficient	Role Model
You comply with regulatory requirements for the state.	15	3.40	93.3	7%	47%	47%	
 You maintain a state of readiness to address new and changing regulations and procedures. 	15	3.27	93.3	7%	60%	3	3%
You interact with auditors and regulators on a professional basis.	14	3.00	92.9	<mark>7%</mark>	79%		14%
 You create and maintain necessary regulatory documentation. 	15	3.47	100.0	53	3%	47%	
You address issues quickly before they develop into major problems.	15	3.40	93.3	7%	47%	47%	

Time Comparisons by Item

Previous administrations of the survey included similar items. For comparison purposes, the table below allows you to see how your scores this year compared to your scores from the previous survey administration. The direction of change is indicated by a colored triangle.

<u>Item</u>	2022	2023	Change
16. You comply with regulatory requirements for the state.	3.65	3.40	-0.25 🔻
17. You maintain a state of readiness to address new and changing regulations and procedures.	3.47	3.27	-0.20 ▼
18. You interact with auditors and regulators on a professional basis.	3.12	3.00	-0.12 ▼
19. You create and maintain necessary regulatory documentation.	3.59	3.47	-0.12 V
20. You address issues quickly before they develop into major problems.	3.29	3.40	+0.11 ▲

Others

Level of Skill

The table below shows the responses in a graphic form where the percentage of each kind of response is shown using a color from red (Needs significant development) to green (Role Model).

ltem	n	Avg	LOA	Needs significant development	Would benefit from development	Capable and efficient	Role Model
21. You respect the opinions of other employees.	15	3.53	100.0	47%		53%	
You consistently demonstrate ability and willingness to trust others.	15	3.00	80.0	20%	60%		20%
23. You are able to see issues from others' perspectives.	15	2.87	80.0	20%	7	73%	7%
You work across boundaries within the organization.	15	3.47	100.0	53	3% 47		
25. You treat others with respect and dignity.	15	3.67	100.0	33%		67%	

Time Comparisons by Item

Previous administrations of the survey included similar items. For comparison purposes, the table below allows you to see how your scores this year compared to your scores from the previous survey administration. The direction of change is indicated by a colored triangle.

Item	2022	2023	Change
21. You respect the opinions of other employees.	3.35	3.53	+0.18
22. You consistently demonstrate ability and willingness to trust others.	3.00	3.00	
23. You are able to see issues from others' perspectives.	2.88	2.87	-0.02 🔻
24. You work across boundaries within the organization.	3.00	3.47	+0.47 ▲
25. You treat others with respect and dignity.	3.76	3.67	-0.10

Fiscal Management

Level of Skill

The table below shows the responses in a graphic form where the percentage of each kind of response is shown using a color from red (Needs significant development) to green (Role Model).

Item	n	Avg	LOA	Needs significant development	Would benefit from development	Capable and efficient	Role Model								
26. You monitor expenses and verify the need for items purchased.	15	3.40	93.3	7%	<mark>7%</mark> 47%		47% 47								
 You keep excellent records for financial transparency. 	15	3.33	93.3	7%	53%	40%									
28. You ensure others follow the correct rules and regulations on fiscal matters.	15	3.53	100.0	47%	47%		47% 53%								
You provide budgeting and accounting support to the Company.	15	3.67	100.0	33%		33%		33%		33%		33%		67%	
30. You are effective in using company's resources.	15	3.33	100.0		67%	3	3%								

Time Comparisons by Item

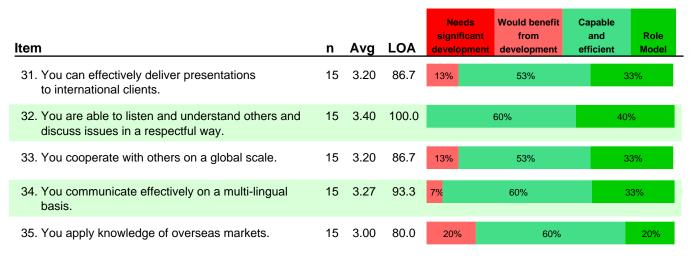
Previous administrations of the survey included similar items. For comparison purposes, the table below allows you to see how your scores this year compared to your scores from the previous survey administration. The direction of change is indicated by a colored triangle.

Item	2022	2023	Change
26. You monitor expenses and verify the need for items purchased.	3.53	3.40	-0.13 ▼
27. You keep excellent records for financial transparency.	3.12	3.33	+0.22 ▲
28. You ensure others follow the correct rules and regulations on fiscal matters.	3.41	3.53	+0.12 ▲
29. You provide budgeting and accounting support to the Company.	3.59	3.67	+0.08 ▲
30. You are effective in using company's resources.	3.41	3.33	-0.08

Global Perspective

Level of Skill

The table below shows the responses in a graphic form where the percentage of each kind of response is shown using a color from red (Needs significant development) to green (Role Model).



Time Comparisons by Item

Previous administrations of the survey included similar items. For comparison purposes, the table below allows you to see how your scores this year compared to your scores from the previous survey administration. The direction of change is indicated by a colored triangle.

Item	2022	2023	Change
31. You can effectively deliver presentations to international clients.	3.18	3.20	+0.02
32. You are able to listen and understand others and discuss issues in a respectful way.	3.35	3.40	+0.05 🛦
33. You cooperate with others on a global scale.	3.18	3.20	+0.02 ▲
34. You communicate effectively on a multi-lingual basis.	2.88	3.27	+0.38 ▲
35. You apply knowledge of overseas markets.	3.18	3.00	-0.18

Comments:

• _____ priorities are clear and appropriate, as _____ recognizes the importance of value added" and the benefits of Core Competency, and continuous improvement."

Comments

Those who gave you feedback had the opportunity to provide additional written comments about perceived strengths and possible development areas. This section provides a consolidated list of these comments.

What would help make you a more effective leader?

- [EmployeeName] consistently puts customer service and positive customer outcomes at the forefront of any discussion and/or decisions.
- ______ provides the appropriate amount of direction without being too hands-off or overbearing.
- At times I feel that [EmployeeName] presents things in meetings that ______'s not well-versed in. I would encourage him/her
 to be very familiar with the items he/she's presenting as his/her credibility, at times, suffers when he/she attempts to address
 something in meetings in his/her area that he/she's not well versed in.
- [EmployeeName] always engaged his/her staff and ensured he/she obtained everyone's ideas and opinions before moving forward on a project. [EmployeeName] invests in the projects he/she leds and follows them through to completion. [EmployeeName] always maintains a focus on the customers and how we as an organization can best serve our customers.
- Provide feedback to everyone on the team as feedback is available.
- Provides opportunities for more staff to grow professionally and encourages them.

What do you like best about working with this individual?

- [EmployeeName] continues to be a wonderful boss and mentor.
- · His relaxed attitude.
- Definitely goes out of _____ way to involve the entire office in decisions that will affect us all.
- [EmployeeName] always makes decisions based on what is best for the department or organization.
- Always available to help whenever assistance is needed.
- [EmployeeName] pulls from the strengths of each of his/her staff. He/She utilizes them to the benefit of the department and to empower his/her employees to stay engaged and feel valued.

What do you like least about working with this individual?

- [EmployeeName] needs to delegate more effectively.
- pushes me to be more involved in committees, such as the customer satisfaction committee.
- · Not enough patience.
- Nothing.
- [EmployeeName] is a visionary, has a lot of experience and knows what is happening in marketing which is a benefit to the department and to the organization.

What do you see as this person's most important leadership-related strengths?

- [EmployeeName] demonstrates daily his/her engagement in [CompanyName] and continuously strives to improve [CompanyName] and the services we provide.
- [EmployeeName] remains visible and accessible when needed and he/she's always prompt to respond to email and phone
 messages.
- I admire _____ ability to see the big picture (both within our walls and outside our walls).
- [EmployeeName] always stays customer and community focused. He/She's also an excellent collaborator and always supportive and positive with others.
- Willingness to take on task that are outside the scope of her duties.
- [EmployeeName] is a wonderful partner to work with. He/She has been consistently responsive to issues or requests from my team.

What do you see as this person's most important leadership-related areas for improvement?

- [EmployeeName] does a good job of mentoring and developing his/her team and capitalizing on the talent of each individual.
- I honestly can't think of anything.
- · Needs to analyze all situations before making a decision.
- Provide guicker updates regarding the ERC for transparency.
- [EmployeeName] needs to be able to multitask in a variety of ways.

Any final comments?

- [EmployeeName] does a great job investigating an issue thinking it through before taking action.
- [EmployeeName] seems to have good knowledge and awareness of the strengths and talents of ______ staff (as well as their weaknesses).
- [EmployeeName] appears engaged, focused on improvement, and bettering the organization. He/She collaborates with other leaders and his/her staff to drive increases in service and efficiency. I feel like my team's needs are met and [EmployeeName] will respond to any escalation request or need for strategic planning positively and effectively.

• [EmployeeName] is always professional during interactions with staff.